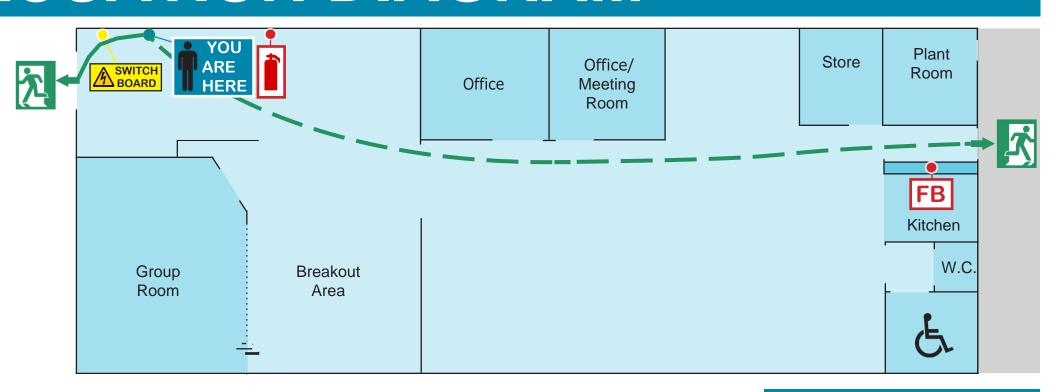
EVACUATION DIAGRAM



Headway Gippsland

219 Princes Drive Morwell, VIC 3840



EMERGENCY PROCEDURES

1 RAISE THE ALARM, NOTIFY NEARBY OCCUPANTS
PHONE 000

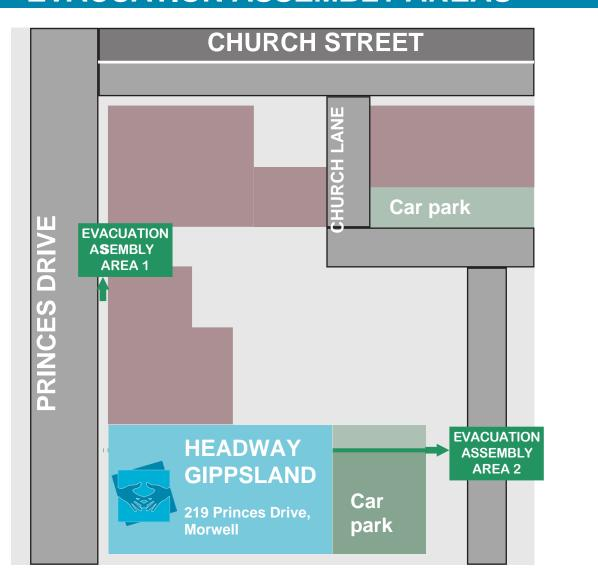
2 ASSIST ANY PERSON IN DANGER
IF IT IS SAFE TO DO SO

MOVE TO THE NEAREST SAFE EVACUATION ASSEMBLY AREA

REMAIN AT THE
EVACUATION ASSEMBLY AREA
REPORT ANYONE MISSING TO THE
CHIEF WARDEN OR RESPONDING
EMERGENCY SERVICES

Valid from JAN 2021

EVACUATION ASSEMBLY AREAS



LEGEND



Exit point



Fire blanket



Fire extinguisher



Electric switchboard



Evacuation route



via front door



Evacuation route via rear door

EMERGENCY TONES

ALERT TONE

WHEN ADVISED BY CHIEF FIRE WARDEN

STANDBY FOR FURTHER ANNOUNCEMENTS

EVACUATION TONE

WHEN ADVISED BY CHIEF FIRE WARDEN

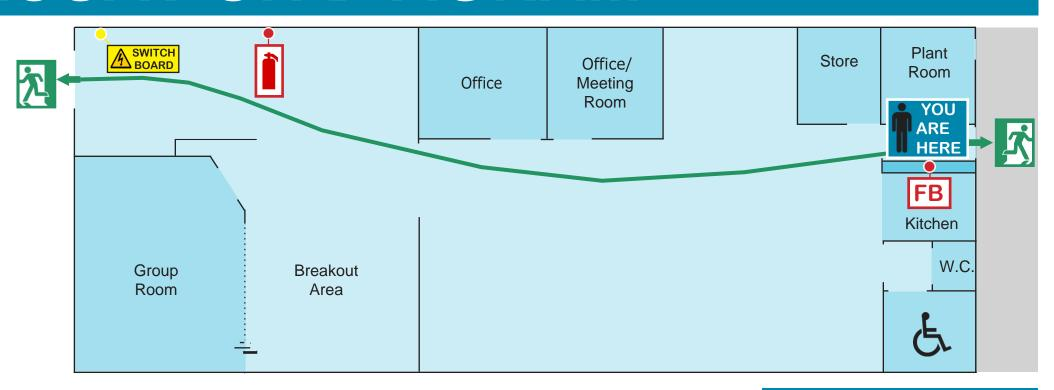
COMMENCE EVACUATION

EVACUATION DIAGRAM



Headway Gippsland

219 Princes Drive Morwell, VIC 3840



EMERGENCY PROCEDURES

1 RAISE THE ALARM, NOTIFY NEARBY OCCUPANTS
PHONE 000

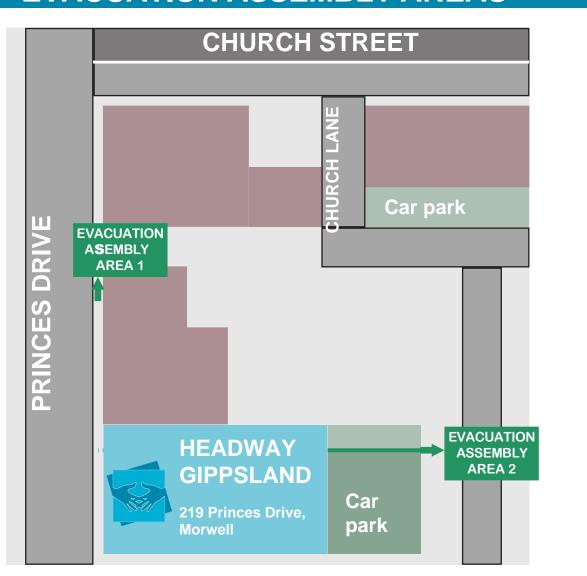
2 ASSIST ANY PERSON IN DANGER
IF IT IS SAFE TO DO SO

MOVE TO THE NEAREST SAFE EVACUATION ASSEMBLY AREA

REMAIN AT THE
EVACUATION ASSEMBLY AREA
REPORT ANYONE MISSING TO THE
CHIEF WARDEN OR RESPONDING
EMERGENCY SERVICES

Valid from JAN 2021

EVACUATION ASSEMBLY AREAS



LEGEND



Exit point



Fire blanket



Fire extinguisher



Electric switchboard



Evacuation route via front door



Evacuation route via rear door

EMERGENCY TONES

ALERT TONE

WHEN ADVISED BY CHIEF FIRE WARDEN

STANDBY FOR FURTHER ANNOUNCEMENTS

EVACUATION TONE

WHEN ADVISED BY CHIEF FIRE WARDEN

COMMENCE EVACUATION